

4.2.4 - Number per day usage of library by teachers and students (foot falls and login data for online access) (Data for the latest completed academic year)

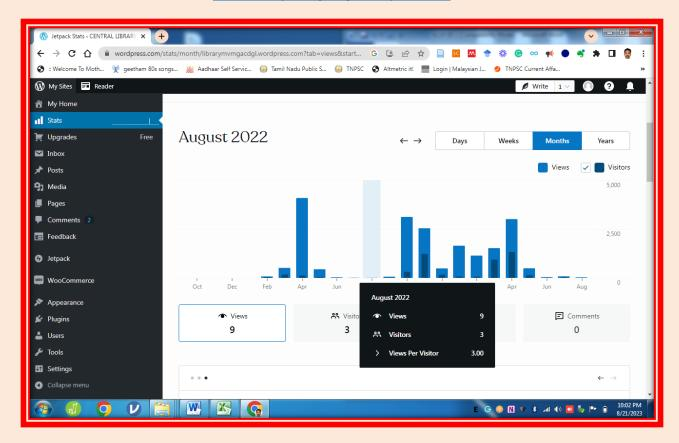
4.2.4 Library usage by the faculty and students

Online Access

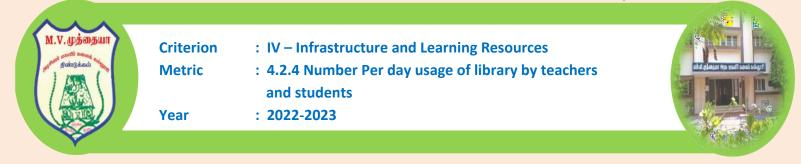
Central Library

List of visitors between 10-12 August and 16-18, August 2022 (Sample Data)

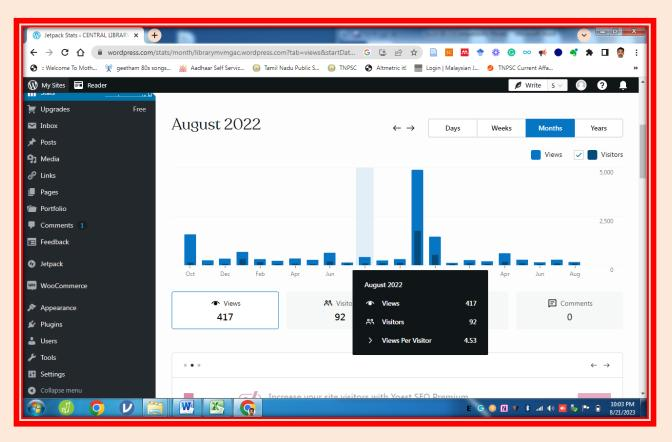
Library Blog visits (screenshots)

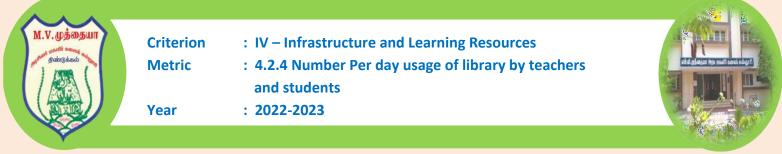


www.librarymvmgacdgl.wordpress.com



www.librarymvmgac.wordpress.com





NLIST usage statistics

🔇 N-LIST: National Library and Info 🗙 🕂								
← → C ☆ 🏻 nlist.inflibnet.ac.in/colle			🖻 🛧 📄 🚾 🛧 🔶	🌞 💿 👓 📢 🌑 🗳 🖈 🗖 🧕 🔅				
S :: Welcome To Moth 1 geetham 80s songs	😹 Aadhaar Self Servic 🥥 Tamil	Nadu Public S 🥘 TNPSC 📀 Alt	metric it! 📰 Login Malaysian J	TNPSC Current Affa >>				
N-LIST National Library and Inform Infrastructure for Scholarly				Downloads Awareness Programme				
INFLIBNET extending access to e-Resources		🖶 HOME ABOU	MEMBERS - REGIST	ER E-RESOURCES SEARCH				
		lome Usage Statistic						
Dashboard USAGE S	STATISTICS							
🐣 Users Details Note:	Note: ×							
	e B-LIST Programme has implemented a new method for reporting usage statistics with the change in N-LIST Access odology from July 2021. The new usage statistics now include page views and unique sessions for each user of the							
		n July 2021. The new usage statistics now include page views and unique sessions for each user of the the logs generated from N-LIST.						
😰 Member Delete list 🔹 🕨 Usag	 Usage statistics of users are updated in the first week of every month. 							
Usage Statistics								
Invoice / Receipt				Old Usages Format				
Activity Log Start	Month * Er	nd Month *		old osages i offiat				
4 Change Password 202	22-08	2022-08	Get Usages					
€ Logout								
Users Activity			Top 10 Users					
🐵 🐠 🔿 🕑 🔚 🛛	W 📉 🚱		E G	(3) N V * (1) N M Internet (10:06 PM) 8/21/2023				
				0,11,000				

	net.ac.in/collegeadmin/vnu:	sages.php alf Servic 🚇 Tamil Nadu Public S 🚇 TNPSC 🔇 Alti	le∂ ✿ 🗋	sc 💀 🔶 🕺 Malaysian J 🤌	È C ∞	→ □ → × ★ □ ♀ :		
Infrastructure f	y and Information Service for Scholarly Content to e-Resources to colleges in Inc	# HOME ABOUT		se FAQs Do	e-RESOURCES	Programme SEARCH		
	26. Jul 28. Jul 30. Jul 1. Aug 3. Aug 5. Aug 7. Aug Detailed Usage Statistics Export Search:							
		Jsername Ilarmathimku@gmail.com	Department Geography	Month 08	Year Times Logged (*) In	Page ≑ Views		
	MATHI Showing 1 to 1 of 1 entries Previous 1 Next							
Useful Links	Other Links Awareness Programme	Contact Us		nail Us For paymen	T RELATED QUERIES			
🗿 🐠 🔿 🕐 📇 🚾 🕵 🧔 E G 🛛 🖛 🛊 🖬 🕸 🔂 1006 PM								