

4.2.4 - Number per day usage of library by teachers and students (foot falls and login data for online access) (Data for the latest completed academic year)

4.2.4 Library Usage

Use of Central Library during 2022-2023

14575 Users

AQAR 2022-2023

PRINCIPAL

PRINCIPAL M.V.Muthiah Govt Arts College for Women, Drodigul - 624 001. Tamil Nadu

#### Criterion Metric

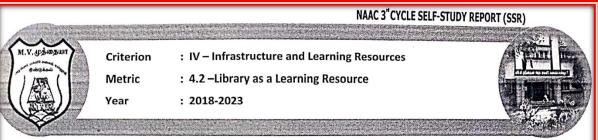
M.V. முத்தையா

திண்டுக்கல்

: IV – Infrastructure and Learning Resources

: 4.2.4 Number Per day usage of library by teachers and students

Year



#### Central Library Library Visits between July 2022 and April 2023

A. Library Visits - Manual (Central Library) with Printed Registers

: 2022-2023

Month	Students	Staff	Total
July 2022	811	8	819
August 2022	1793	49	1842
September 2022	1761	38	1799
October 2022	1549	42	1591
November 2022	1159	62	1221
December 2022	892	63	955
Total	7965	262	8227

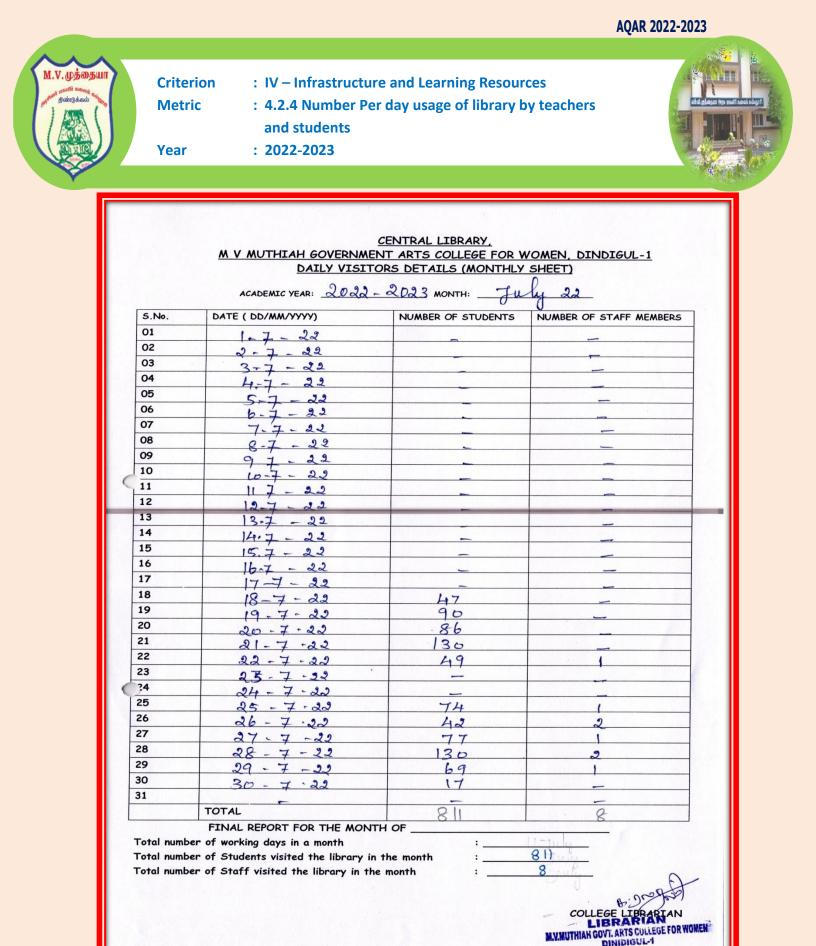
B.Library Visits - Manual (Central Library) with Automated InOut Management System

Month	Men	Women	Total
December 2022	0	124	124
January 2023	93	1594	1687
	79	1774	1853
February 2023	70	1707	1777
March 2023	25	882	907
April 2023	267	6081	6348

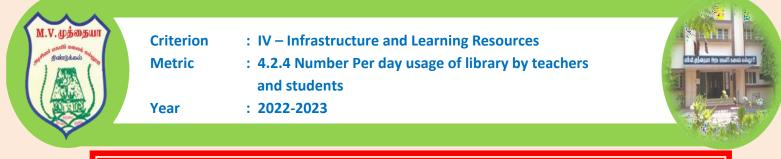
Upto15<sup>th</sup>April 2023 (Last Working Day)

Total : Manual Entry + Computer Entry = 8227 + 6348 = 14575

COLLEGE LIBRARIAN



DINIDIGUL-1



		MENT ARTS COLLEGE FOR VERTICES DETAILS (MONTHLY	
	ACADEMIC YEAR: 202	2-2023 MONTH: Aug	just 22
S.No.	DATE ( DD/MM/YYYY)	NUMBER OF STUDENTS	NUMBER OF STAFF MEMBERS
01	1-8-22	52	2
02	2-8-22	104	2
03	3-8-22	123	Ĩ
04	4-8-22	75	1
05	5-8-22	70	-
06	6-8-22		-
07	7-8.22		_
08	8-8-22	93	4
09	9.8.22		-
10	10.8.22	63	5
11	11.8.22	174	5
12	12.8.22	103	4
13	13.8.22		
14	14.8.22		-
15	15.8.22		-
16	16.8-22	117	1
17	[7.8.22	131	2
18	18.8.22	140	2
19	19.8.22		-
20	20.8.22		
21	21.8.22	_	_
22	22.8.22	98	- 3
23	23.8-22	70	-
24	24.8.22	73	3
25	25.8.22	93	3
26	26.8.22	45	-
27	27.8.22		_
28	28.8.22		
29	29.8.22	59	Ь
30	30.8.22	70	5
31	31.8.22		
	TOTAL	1793	49


:

:

:

Total number of working days in a month Total number of Students visited the library in the month

Total number of Staff visited the library in the month



M.V.முத்தையா

தண்டுக்கல்

: IV – Infrastructure and Learning Resources

: 2022-2023

: 4.2.4 Number Per day usage of library by teachers and students

	M V MUTHIAH GOVERNME	<u>CENTRAL LIBRARY,</u> NT ARTS COLLEGE FOR V	VOMEN, DINDIGUL-1	
	DAILY VISIT	ORS DETAILS (MONTHLY 2023 MONTH:	SHEET)	
S.No.	DATE ( DD/MM/YYYY)		NUMBER OF STAFF MEMBERS	
01	1-9-22	62	NOMBER OF STAFF MEMBERS	
02	2-9-22	89		
03	3-9-22	40	8	
04	4-9-22	40		
05	5.9.22	54	2	
06	6-9-22	84		
07	7-9-22	-	-	
08	8-9-22	89	2	
10	9-9-22	135	1	
11	10-9-22	-		
12	11-9-22	-	_	
13	12-9-22	73	3	
14	13-9-22 14-9-22	112	2	22.0
15	15-9-22	98	2	
16	16-9-22	113	4	
17	17-9-22	84	1	
18	18-9-22	F+7	1	
19	19-9-22		_	
20	20-9-22	76	4	
21	21-9-22		3	
22	22-9-22	14.3	-	
23	23-9-22			
24	24-9-22			
1	25-9-22			
26	26-9-22	65		
27	27-9-22	56		
28	28-9-22	4		
30	29-9-22	75	-	
30	30-9-22	179	2	
51	31-9-22 TOTAL	-		
		1761	38	
Total number	FINAL REPORT FOR THE MONTH of working days in a month of Students visited the library in the of Staff visited the library in the m	:		
			COLLEGE LIBRARIAN LIBRARIAN M.V.MUTHIAH GOVT. 4RTS CULLEGE FOR WOMEN DINIDIGUL-1	

M.V. முத்தையா

தண்டுக்கல்

: IV – Infrastructure and Learning Resources

: 2022-2023

: 4.2.4 Number Per day usage of library by teachers and students

	M V MUTHIAH GOVERNM	<u>CENTRAL LIBRARY,</u> ENT ARTS COLLEGE FOR V	VOMEN, DINDIGUL-1	
		-2023 MONTH: Octo		
	S.No. DATE ( DD/MM/YYYY)	NUMBER OF STUDENTS		
	01 1. 10. 22		NUMBER OF STAFF MEMBERS	
	02 2.10.22	46		
	03 3.10. 22	-		
	04 4.10.22		-	
	05 5.10.22	-		
	06 6. 10. 22	249	-	
	07 7. 10. 22	125	· 4	
-	08 8. 10, 22	41	-	
	9 9.10.22	71	-	
	10 10.10.22	78	.3	
	11 11 11.10.22	98	3	
	2.10.22	.53	5	
	13.10,22	96		
	14-10,22	61	2	
	15.10.22	26		
	7 6.10.22	E		
	17.10.22	59	.3	
1	18.10.22	82	3	
2	19.00.22	79	3	
2	1 20.10.22	55	2	
22	21.10.22	79		
23	2 22.10.22	17.		
24	24.10.22	-	_	
C	25.10.22	-		
26	26.10.22	-		
27	27.10.22	128	4	
28	28-10.23	78	3	
29	29.10.22	36		
30	30.10.22	33	1	
31	31.10.22		-	
	TOTAL	47	6	
	FINAL REPORT FOR THE MONTH	1549 OF	42	
Tot	al number of working days in a month	and the second second second second		
Tot	al number of Students visited the library in th	he month : 15	549	
Tot	al number of Staff visited the library in the r	month :	2.	
			COLLEGE LIBRARIAN LIBRARIAN M.V.MUTHIAH GOVT. ARTS COLLEGE FOR WOMEN DINIDIGUE-1	

M.V. முத்தையா

தண்டுக்கல்

: IV – Infrastructure and Learning Resources

: 2022-2023

: 4.2.4 Number Per day usage of library by teachers and students

Year

	M V MUTHIAH GOVERNME DAILY VISIT	<u>CENTRAL LIBRARY,</u> NT ARTS COLLEGE FOR N ORS DETAILS (MONTHLY	WOMEN, DINDIGUL-1 ( SHEET)	
		-2023 MONTH:		
S.N	DATE ( DD/MM/YYYY)	NUMBER OF STUDENTS	NUMBER OF STAFF MEMBERS	
01	1. 11. 22	94		
02	2.11. 22	51		
03	3.11.22	114	-	
04	4.11.22	73	4	
05	5.11.22	46	3	
07	6.11.22	-		
08	7.11.22	51	14	
09	8.11.22	78	1	
10	9.11.22	53	8	
11	10.11.22	77		
12	11.11.22	57		
13	12.11.22			
14	13.11.22	-	_	
15	15.11.22	74	-	
16	16.11.22	66	2	
17	17.11.22	74		
18	18.11.22	80	3	
19	19.11.22	62	3	
20	20.11.22		22	
21	21.11.22		-	
22	22.11.22	25	3	
23	23.11.22	17		
24	24,11,22	3	3	
	25.11.22	12	4	
26	26.11.22	12		
27	27.11.22			
28	28.11.22	26	.3	
29 30	29.11.22	12	3	
30	30.11.22	2	5	
51	TOTAL	-	b	
		1159	ba	
Total nu	FINAL REPORT FOR THE MONTH mber of working days in a month	OF	0	
Total nu	mber of Students visited the library in th	:115	· 7	
Total nu	mber of Staff visited the library in the m	nonth : $6$	2.	
			COLLEGE LIBRARIAN LIBRARIAN M.V.MUTHIAH GOVT. ARTS COLLEGE FOR WOMEN DINIDIGUL-1	

CARLEN IN MALE ANALY

M.V. முத்தையா

தண்டுக்கல்

: IV – Infrastructure and Learning Resources

: 2022-2023

: 4.2.4 Number Per day usage of library by teachers and students

	M V MUTHIAH GOVERNME	ORS DETAILS (MONTHLY	SHEET)
		2023_ MONTH:	ember 22
5.N 01		NUMBER OF STUDENTS	NUMBER OF STAFF MEMBERS
01	1-12.22	16	2
02	2.12.22	14	9
04	3.12.22	24	_
05	4.12.22		
06	5.12.22	9	2
07	6.12.22	3	
08	7.12.22	49	2
09	9.12.22	52	5
10	1.12.22	31	2
11	11.12.22		
12	12-12.22		
13	13.12.22	34	4
14	14.12.22	38	<u> </u>
15	15.12.22	.32	5
16	16.12.22	47	6
17	17.12.22	H 41	9
18	18. 12.22		
19	19.12.22	55	
20	20.12.22	140	
21	21.12.22	137	5
22	22.12.22	130	3
23	23.12.22	34	
24	24.12.22		
26	25.12.22		
27	26.12.22		
28	27.12.22		
29	28.12.22		
30	29.12.22		
31	30.12.22		
	31.12.22 TOTAL	201	
	FINAL REPORT FOR THE MONTH	892	63
Total nu	imber of working days in a month	and the second	
Total nu	imber of Students visited the library in the	month . Oc	92
Total nu	mber of Staff visited the library in the mo		3
			COLLEGE LIBRARIAN LIBRARIAN M.V.MUTHIAH GOVT. SRTS COLLEGE FOR WOMEN

M.V. முத்தையா

திண்டுக்கல்

: IV – Infrastructure and Learning Resources

: 4.2.4 Number Per day usage of library by teachers and students

Year

C

0

: 2022-2023

LIBRARY VISIT STATISTICS DECEMBER 2022 MVM GACW DGL Central Library Statistical Inout System Report From 2022-12-01 To 2022						
MVM GACW	DGL Central Libra		Inout Syste 2-31	em Report	From 2022-12-01 To 2022	
Date	Day	Boys	Girls	Visits	Location	
2022-12-03	Saturday	0	0	1	MVM Central Library	
2022-12-07	Wednesday	0	3	3	MVM Central Library	
2022-12-08	Thursday	0	3	3	MVM Central Library	
2022-12-16	Friday	0	4	4	MVM Central Library	
2022-12-21	Wednesday	0	20	20	MVM Central Library	
2022-12-22	Thursday	0	49	49	MVM Central Library	
2022-12-23	Friday	0	45	45	MVM Central Library	
Fotal	-	0	124	125		
					0	
					refer	

M.V.MUTHIAH GOVT. ARTS COLLEGE FOR WO DINIDIGUL-1

M.V.முத்தையா

தண்டுக்கல்

: IV – Infrastructure and Learning Resources

: 2022-2023

: 4.2.4 Number Per day usage of library by teachers and students

X	M V MUTHIAH GOVERNME	<u>CENTRAL LIBRARY</u> ENT ARTS COLLEGE FOR	WOMEN, DINDIGUL-1
	<u>DAIL/ VISI</u>	ORS DETAILS (MONTHI 2023 MONTH: Ja	Y SHEET)
S.No.	DATE ( DD/MM/YYYY)	NUMBER OF STUDENTS	
01	1.1.23 0615		A A A A A A A A A A A A A A A A A A A
02	2.1.23		)) .
03	3.1.23	113	3
04	4.1.23	66	2
05	5-1-23	101	1
06	6.1.23	80	4
07	7.1.23	33	6
08	8.1.23		
09	9.1.23	10	
10	10.1.23	~	
12	11.1.23	-	
13	12.1.23	24 000	
14	13.1.23		
15	124.1.23		
16	15,1.23		
17	17.1.23		
18	18 - 1. 23		
19	19-1-23		
20	20.1.23		
21	21.1.23		
22	22.1.23		
23	23.1.23		
24	24.1.23		
	25.1.23		
26	26.1.23		
27	27.1.23		
28	28.1.23		
30	29.1.23		
31	30.1.23		
	31.1.23 TOTAL	FIF	
	FINAL REPORT FOR THE MONTH	545	16
Total number	of working days in a month		
Total number	of Students visited the library in th	:ie month :	545
Total number	of Staff visited the library in the m	nonth :	16
			COLLEGE LIBBARIAN LIBRARIAN M.V.MUTHIAH GOVI. ARTS COLLEGE FOR WOMEN

Year

M.V. முத்தையா

திண்டுக்கல்

: IV – Infrastructure and Learning Resources

: 4.2.4 Number Per day usage of library by teachers and students

: 2022-2023

LIBRARY VISIT STATISTICS JAN 2023									
MV	MVM GACW DGL Central Library Statistical Inout System Report From 2023-01-01 To 2023-01-31								
Date		Day	Boys	Girls	Visits	Location			
2023-	01-02	Monday	0	65	65	MVM Central Library			
2023-	01-03	Tuesday	0	77	77	MVM Central Library			
2023-	01-04	Wednesday	0	96	96	MVM Central Library			
2023-	01-05	Thursday	22	97	119	MVM Central Library			
2023-	01-06	Friday	10	125	135	MVM Central Library			
2023-	01-07	Saturday	4	58	62	MVM Central Library			
2023-0	01-09	Monday	6	123	129	MVM Central Library			
2023-0	01-10	Tuesday	6	109	115	MVM Central Library			
2023-0	01-11	Wednesday	3	82	85	MVM Central Library			
2023-0	01-12	Thursday	3	48	51	MVM Central Library			
2023-0	01-13	Friday	7	3	10	MVM Central Library			
2023-0	)1-18	Wednesday	2	124	126	MVM Central Library			
2023-0	01-19	Thursday	3	109	112	MVM Central Library			
2023-0	01-20	Friday	1	132	133	MVM Central Library			
2023-0	01-23	Monday	3	73	76	MVM Central Library			
2023-0	1-24	Tuesday	6	108	114	MVM Central Library			
2023-0	1-25	Wednesday	5	108	113	MVM Central Library			
2023-0	1-30	Monday	8	17	25	MVM Central Library			
2023-0	1-31	Tuesday	4	40	44	MVM Central Library			
Total		-	93	1594	1687	-			
						<u> </u>			
						a profil			
						COLLEGE LIBRARIAN			

LIBRARIAN M.V.NUTHIAH GOVI. ARTS COLLEGE FOR WOMEN DINIDIGUL-4

M.V. முத்தையா

திண்டுக்கல்

: IV – Infrastructure and Learning Resources

: 4.2.4 Number Per day usage of library by teachers and students

Year

: 2022-2023

•									
e e e e e e e e e e e e e e e e e e e		LIBRARY V	ISIT STATISTIC	S FEB 2023					
and house	MVM GACW DGL Central Library Statistical Inout System Report From 2023-02-01 To 2023-02-28								
Date	Day	Boys	Girls	Visits	Location				
2023-02-01	Wednesday	1	72	73	MVM Central Library				
2023-02-02	Thursday	3	73	76	MVM Central Library				
2023-02-03	Friday	2	71	73	MVM Central Library				
2023-02-04	Saturday	0	32	32	MVM Central Library				
2023-02-06	Monday	5	80	85	MVM Central Library				
2023-02-07	Tuesday	3	71	74	MVM Central Library				
2023-02-08	Wednesday	4	62	66	MVM Central Library				
2023-02-09	Thursday	2	89	91	MVM Central Library				
2023-02-10	Friday	4	80	84	MVM Central Library				
2023-02-13	Monday	4	70	74	MVM Central Library				
2023-02-14	Tuesday	6	71	77	MVM Central Library				
2023-02-15	Wednesday	4	99	103	MVM Central Library				
2023-02-16	Thursday	5	111	116	MVM Central Library				
2023-02-17	Friday	3	70	73	MVM Central Library				
2023-02-18	Saturday	2	51	53	MVM Central Library				
2023-02-20	Monday	3	102	105	MVM Central Library				
2023-02-21	Tuesday	3	84	87	MVM Central Library				
2023-02-22	Wednesday	6	70	76	MVM Central Library				
2023-02-23	Thursday	9	132	141	MVM Central Library				
2023-02-24	Friday	2	91	93	MVM Central Library				
2023-02-25	Saturday	2	57	59	MVM Central Library				
2023-02-27	Monday	3	75	78	MVM Central Library				
2023-02-28	Tuesday	3	61	64	MVM Central Library				
Total	-	79	1774	1853	-				
		15	1//4	1055	R				
					b. Dr. A.				
			and the second	den de classe de	COLLEGE LIBRARIAN				

28 21 LIBRARIAN M.V.MUTHIAH GOVT. ARTS COLLEGE FOR WOMENS DINIDIGUL-1

: IV – Infrastructure and Learning Resources

: 4.2.4 Number Per day usage of library by teachers and students

ar

: 2022-2023

		LIBRARY VISIT	STATISTICS M	ARCH 2023			
MVM GA	CW DGL Central Lib	rary Statistical I	nout System	Report From	1 2023-03-01 To 2023-03-31		
Date	Day	Boys	Girls	Visits	Location		
2023-03-01	Wednesday	5	66	71	MVM Central Library		
2023-03-02	Thursday	3	102	105	MVM Central Library		
2023-03-03	Friday	2	51	53	MVM Central Library		
2023-03-04	Saturday	2	49	51	MVM Central Library		
2023-03-09	Thursday	3	94	97	MVM Central Library		
023-03-10	Friday	2	114	116	MVM Central Library		
023-03-13	Monday	5	67	72	MVM Central Library		
023-03-14	Tuesday	3	81	84	MVM Central Library		
023-03-15	Wednesday	5	96	101	MVM Central Library		
023-03-16	Thursday	4	83	87	MVM Central Library		
023-03-17	Friday	4	31	35	MVM Central Library		
023-03-18	Saturday	0	10	10	MVM Central Library		
023-03-20	Monday	3	43	46	MVM Central Library		
023-03-21	Tuesday	2	25	27	MVM Central Library		
023-03-23	Thursday	3	93	96	MVM Central Library		
023-03-24	Friday	6	113	119	MVM Central Library		
023-03-25	Saturday	4	18	22	MVM Central Library		
023-03-27	Monday	6	103	109	MVM Central Library		
023-03-28	Tuesday	2	136	138	MVM Central Library		
023-03-29	Wednesday	3	98	101	MVM Central Library		
023-03-30	Thursday	2	78	80	MVM Central Library		
023-03-31	Friday	1	156	157	MVM Central Library		
otal	-	70	1707	1777	- 0-		

COLLEGE LIBRARIAN 62

LIBRARIAN M.V.MUTHIAH GOVI. ARTS COLLEGE FOR WOMEN DINIDIGUL-1

Year

M.V. முத்தையா

திண்டுக்கல்

# M.V. (Jángása) Bangása) Metric

: IV – Infrastructure and Learning Resources

: 2022-2023

: 4.2.4 Number Per day usage of library by teachers and students

Year

0

0

MVM GACW DGL Central Library Statistical Inout System Report From 2023-04-01 To 2023-04-30					
Date	Day	Boys	Girls	Visits	Location
2023-04-01	Saturday	0	55	55	MVM Central Library
2023-04-03	Monday	5	99	104	MVM Central Library
2023-04-05	Wednesday	3	131	134	MVM Central Library
2023-04-06	Thursday	4	133	137	MVM Central Library
2023-04-10	Monday	3	97	100	MVM Central Library
2023-04-11	Tuesday	1	105	106	MVM Central Library
2023-04-12	Wednesday	0	124	124	MVM Central Library
2023-04-13	Thursday	1	40	41	MVM Central Library
2023-04-15	Saturday	3	67	70	MVM Central Library
2023-04-17	Monday	0	6	6	MVM Central Library
2023-04-18	Tuesday	0	2	2	MVM Central Library
2023-04-19	Wednesday	4	15	19	MVM Central Library
2023-04-20	Thursday	1	8	9	MVM Central Library
Total	-	25	882	907	-
					6
					Roll
					Bill
					COLLEGE LIBRARIAN

LUBRARIAN M.V.MUTHAR GOVT. ARTS COLLEGE FOR WOMEN DINIDIGUL-1